Machine cleaning of breathing apparatus and cylinders with PPE Decon Cleaner

BEFORE WASHING









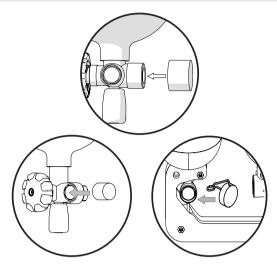




Keeps You Breathing

Read the safety data sheet and the product label

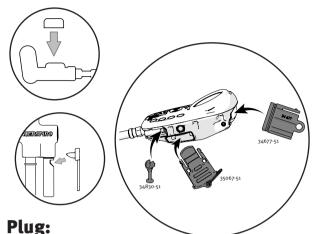
CYLINDER



Plug:

- Cylinder if washed separately.
- Cylinder pressure gauge.

BREATHING VALVE



- Breathing valve
- Warning unit whistle
- PAC
 - 1. Whistle plug
 - 2. Battery plug
 - 3. Activation key inserted as a plug



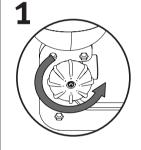
Remove the mask and wash it according to instruction 33959, 35295 or 34214.



Applies to avoid that the pressure in the cylinder exceeds the working pressure due to the heat exposure.



Applies to devices with a warning whistle so that the whistle is not activated and empties the cylinder during washing.



cylinder (40100-01).

Pressurize the apparatus:

Respire, S-FB & Spiromatic):

• Open the cylinder valve

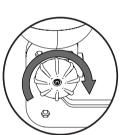
Close the cylinder valve

activated air to the mask.

To minimize flush shadows use wash

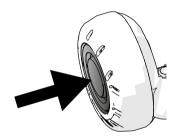
For breathing valve with handle (Inspire-FB,

Make sure the handle is in the position for





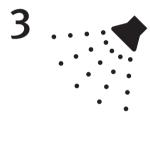
2



Pressurize the breathing valve:

This step is only applicable for Inspire-H & Inspire-A:

 Press the purge button until a puff of air is heard. Hold onto the washer plug or press it back into place afterwards.





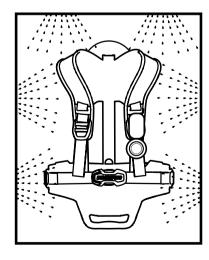
Pre-treat (for best result):

- Spray with PPE Decon Cleaner.
- Remove the dirt with a sponge.

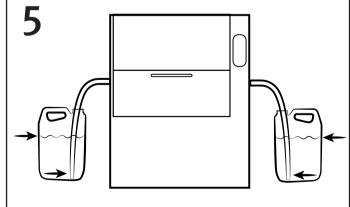
Dosing:

0,5 - 3 dl per 10 liters of water (0,5 - 3 %). Use higher dosage for heavily soiled equipment.





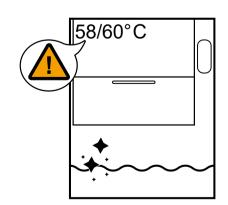
- Minimize "flush shadows".
- Make sure that straps can not get caught in the moving parts of the machine.



Check:

- that it is enough PPE Decon Cleaner in the can.
- that it is enough PPE Decon Defoamer in the can.
- that there are no air in the hose.
- that the hose reaches down in the can properly.





- Clean machine.
- Clean water. (change water according to instructions on the next page)
- Washing and rinsing temperature 58° or 60°.
- Time: 20-30 min (30 min is more effective).



Machine cleaning of breathing apparatus and cylinders with PPE Decon Cleaner

AFTER WASHING











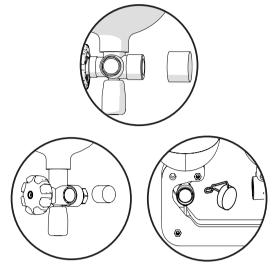


Read the safety data sheet and the product label



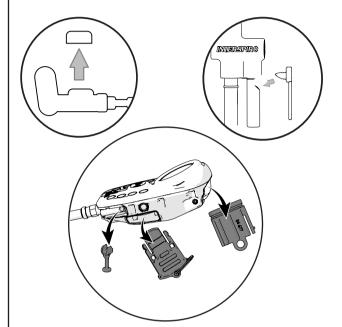


CYLINDER



Remove the washing plugs.

BREATHING VALVE



Remove the washing plugs.

After treatment:

- Remove any remaining dirt with PPE Decon Cleaner and a sponge.
- Rinse carefully with clean water.

1

Breathing apparatus

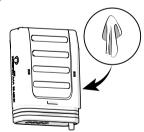
 Depressurize apparatus and remove cylinder.

Only cylinder


 Open the cylinder valve 1 second. **NOTE!** Use hearing protection.

PAC battery pack

Wipe clean with a cloth.



2



Dry thoroughly:

• It is recommended to use drying cabinet, max 55 °C.

For cylinder quick coupling version with usage including repeated cylinder replacement, at least 4 hours drying in drying cabinet is required.

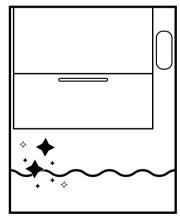
Inspire breathing valve:

Lubricate the o-ring on the connection (if needed) to ensure that the valve can be easily pushed into the quick connection to the mask.

Machine:

- Leave the door open.
- Drain the water if:
- 1. it has been used for more than 20 washes.
- 2. if it will remain longer than 4 days in hot machine.
- 3. immediately after washing in unheated machine.

4



Clean the machine regularly:

- Spray the inside of the machine with PPE Decon Cleaner (use solution).
- Leave on for 1-3 minutes.
- Brush with a soft brush.
- Then rinse it clean with water.
- Follow the machine manufacturer's recommendations.

Washing plugs & protection Article no Plug Spiromatic breating valve 31732-51 Plug S breating valve 31731-51 Plug ESA breating valve 32444-51 Plug Inspire breating valve 33438-52 Plug whistle 34830-51 Plug pressure gauge single cylinder 33475-51 Plug pressure gauge cylinder pack 32350-51 Plug cylinder valve, air, G₅/8 460190220 Protective plug for cylinder, valve adapter 32372-51 Plug PAC battery 34677-51 Plug PAC whistle 34830-51

For dosing equipment to automatic washing machines — contact Interspiro.

Article no **Detergents & accessories** PPE Decon Cleaner 10L concentrate 34893-10 PPE Decon Cleaner 25L concentrate 34893-25 PPE Decon Defoamer 5L 32474-05 Dosing pump manual 33440-01 Hand pump 1.5 liter 32453-01 Washing cylinder 40100-01

> **Customer contact: INTERSPIRO AB** Box 2853, 187 28 Täby + 46 8 636 51 00 servicesweden@interspiro.com www.interspiro.com